

# Welcome to SpeechMotion!

#### What is SpeechMotion?

# **SpeechMotion is Service & Solutions**





- Cloud-Based Medical Documentation
  Platform
- User-Friendly, flexible solution designed to streamline and automate the needs of healthcare organizations.
- Accessible to doctors, managers and administers using secure internet transactions – remotely or in the office.
- Easily customize a solution to fit the unique needs of your facility, on time and under budget.

# **SpeechMotion is Technology**





- Seamlessly integrate with all leading EMR systems, including: GE, Cerner, 3M, McKesson, Epic, NextGen, CPSI and AllScripts.
- No restrictions on the number of SpeechMotion installs, for full flexibility anywhere you need.
- Full and partial dictation for upload of complete documents or only narrative portions.

# **SpeechMotion is Service & Solutions**

# Why Are Healthcare Facilities Across the Country Choosing SpeechMotion?

<b>Stay Current:</b> Improve turnaround by implementing back-end speech recognition.	<b>eSignature:</b> Use SpeechMotion eSignature portal.	<b>Technology:</b> Cloud-based solutions keep data secure, but easily accessible.
<b>Customize:</b> Create a workflow that fits your unique needs.	Service: 24/7 tech support.	<i>Mobility:</i> Dictate on-the-go with smartphone dictation.
<b>Automate:</b> Automatically print, fax or upload documents at no extra charge.	<b>No Hidden Fees:</b> No support or other hidden fees. Just a simple per line rate.	<b>Communicate:</b> Communicate directly with staff within SpeechMotion Enterprise.

#### **Cloud-Based & Secure**

#### speechmotion fast facts

#### SpeechMotion Fast Facts

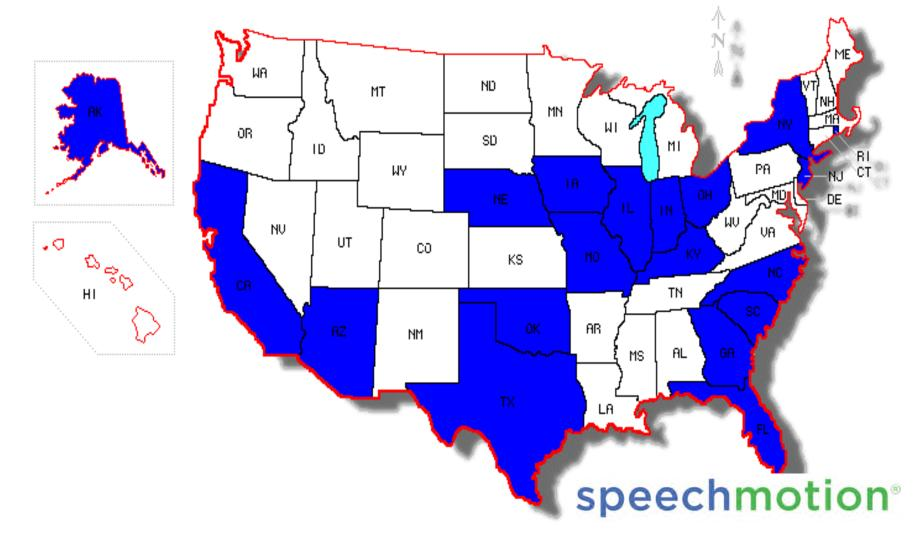


- Hardened Class V Data Center
- Supporting 50,000 users
- Managing 200 million lines of transcription yearly
- Serving over 300 healthcare facilities

#### speechmotion<sup>®</sup>

## SpeechMotion

SpeechMotion National Coverage – 19 States



Listed below are the MT Productivity Percentage Improvements 6-8 months after deploying SpeechMotion's back-end speech recognition.

This facility is one of the largest specialty clinics in Indiana, employing 80+ providers.

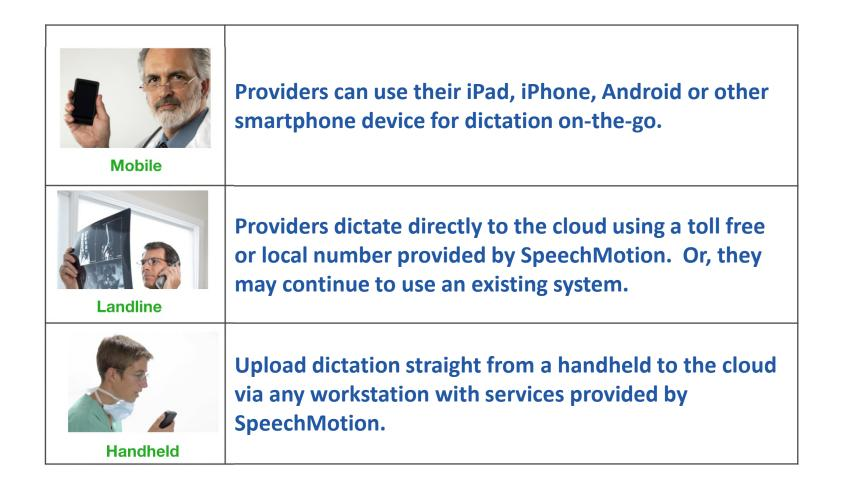
	Type LPH	Edit LPH	% Improvement
MT 1:	153.87	283.42	84.19%
MT 2:	158.36	228.04	44.00%
MT 3:	154.66	271.28	75.40%
MT 4:	146.45	229.05	56.40%
MT 5:	127.79	192.93	50.97%
MT 6:	154.79	219.86	42.04%
MT 7:	196.21	271.92	38.59%
MT 8:	142.77	194.82	36.46%
MT 9:	139.19	429.60	208.64%
MT 10:	150.42	217.24	44.42%
MT 11:	116.96	265.74	127.21%

**Type LPH** = Hourly average typing amounts for the 6 week period before back-end SR editing was introduced.

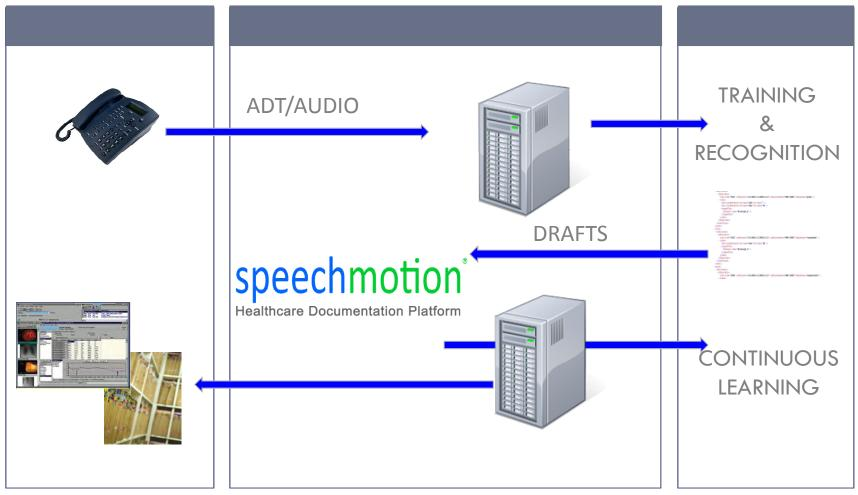
**Edit LPH =** Hourly average typing amounts for months 6, 7 and 8 after back-end SR editing was introduced.

### Workflow

# **Voice Capture Options**



## **Workflow Diagram**



**Company Confidential** 

